SUNCOAST TAMPA

ASSOCIATION OF

REALTORS^{*}

4 WEEK REAL ESTATE MARKET REPORT

Wednesday, June 25, 2025

As of: Thursday, June 26, 2025

1 Report	Breakdown
----------	------------------

- 2 Cumulative Tampa Bay Report Single Family Home
- 3 Cumulative Tampa Bay Report Condominium
- 4 Pinellas County Single Family Home
- 5 Pinellas County Condominium
- 6 Pasco County Single Family Home
- 7 Pasco County Condominium
- 8 Hillsborough County Single Family Home
- 9 Hillsborough County Condominium
- 10 Sarasota County Single Family Home
- 11 Sarasota County Condominium
- 12 Manatee County Single Family Home
- 13 Manatee County Condominium

4 WEEK REAL ESTATE MARKET REPORT

REPORT BREAKDOWN

Wednesday, June 25, 2025



as of: 6/26/2025

Day 1	Wednesday, June 25, 2025
Day 2	Tuesday, June 24, 2025
Day 3	Monday, June 23, 2025
Day 4	Sunday, June 22, 2025
Day 5	Saturday, June 21, 2025
Day 6	Thursday, June 26, 2025
Day 7	Wednesday, June 25, 2025
Day 8	Tuesday, June 24, 2025
Day 9	Monday, June 23, 2025
Day 10	Sunday, June 22, 2025
Day 11	Saturday, June 21, 2025
Day 12	Friday, June 20, 2025
Day 13	Thursday, June 19, 2025
Day 14	Wednesday, June 18, 2025
Day 15	Tuesday, June 17, 2025
Day 16	Monday, June 16, 2025
Day 17	Sunday, June 15, 2025
Day 18	Saturday, June 14, 2025
Day 19	Friday, June 13, 2025
Day 20	Thursday, June 12, 2025
Day 21	Wednesday, June 11, 2025
Day 22	Tuesday, June 10, 2025
Day 23	Monday, June 9, 2025
Day 24	Sunday, June 8, 2025
Day 25	Saturday, June 7, 2025
Day 26	Friday, June 6, 2025
Day 27	Thursday, June 5, 2025
Day 28	Wednesday, June 4, 2025

REPORT BREAKDOWN

GRAPH:

Active - Newly listed during the date range

Pending - Status changed to 'pending' during the date range

Sold - Closed during the date range

Canceled - Canceled during the date range

Temp off Market - Status changed to 'temp' off market' during the date range

The date ranges are not cumulative.

Day 1: Wednesday, June 25, 2025

Day 28: Wednesday, June 4, 2025

TOTALS:

4 Weeks: The summation of each date range (Day 1 - Day 28)

Market Changes

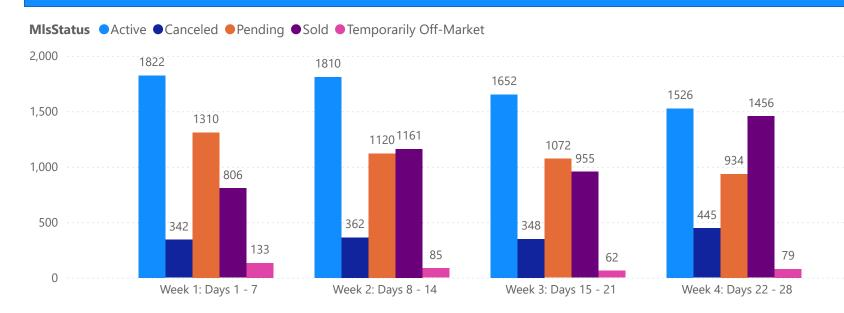
Day 1's New Listings, Price Increase, Price Decreases and Back on Market

Manatee County - Single Family Home

7 Day Sold Comparison

Compares the sold amount and volume in the last 7 days against the same timeframe in the prior year and days 8 - days 14.

4 WEEK REAL ESTATE MARKET REPORT TAMPA BAY - SINGLE FAMILY HOME 6/25/2025



All data is current as of today, though some MLS statuses may have changed from prior days.

7 DAY SOLD COMPARISON			
TO DAY SOLD COMPARISON			\sim \sim \sim
	V		

Closed Prior Year ▼	Volume	Count
Wednesday, June 25, 2025	\$44,557,247	77
Tuesday, June 24, 2025	\$77,117,076	137
Monday, June 23, 2025	\$120,615,839	200
Saturday, June 21, 2025	\$2,474,600	7
Friday, June 20, 2025	\$200,074,372	355
Thursday, June 19, 2025	\$13,663,750	30
Total	\$458,502,884	806

Closed Prior Year ▼	Volume	Count
Monday, June 24, 2024	\$130,622,693	220
Sunday, June 23, 2024	\$1,323,099	4
Saturday, June 22, 2024	\$5,430,688	12
Friday, June 21, 2024	\$205,183,689	337
Thursday, June 20, 2024	\$135,373,749	203
Wednesday, June 19, 2024	\$16,372,270	30
Tuesday, June 18, 2024	\$137,006,989	225
Total	\$631,313,177	1031

TOTALS				
MLS Status	4 Week Total			
Active	6810			
Canceled	1497			
Pending	4436			
Sold	4378			
Temporarily Off-Market	359			

DAILY	MARKET C	HANGE
Category	Sum of Total	*Back o
Back on the Market	44	these so
New Listings	215	Off Mar Expired
Price Decrease	487	Lxpireu
Price Increase	35	

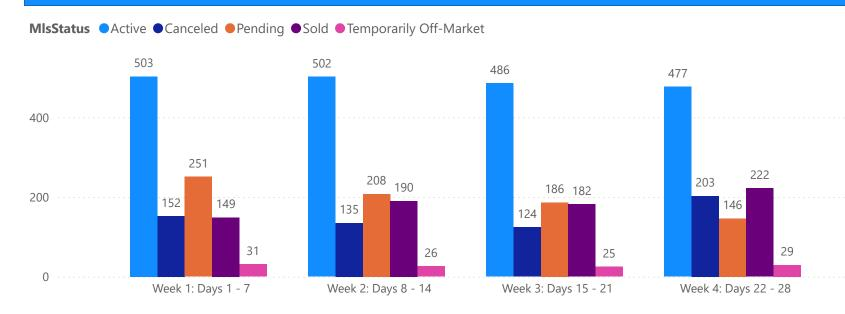
*Back on Market can be from these sources - Pending, Temp Off Market, Cancelled and Expired Listing)

SUNCOAST TAMPA

— ASSOCIATION OF —

4 WEEK REAL ESTATE MARKET REPORT TAMPA BAY - CONDO

6/25/2025



All data is current as of today, though some MLS statuses may have changed from prior days.

7 DAY SOLD COMPARISON

Closed Prior Year ▼	Volume	Count
Wednesday, June 25, 2025	\$6,921,750	19
Tuesday, June 24, 2025	\$6,417,900	21
Monday, June 23, 2025	\$12,269,850	30
Saturday, June 21, 2025	\$131,000	1
Friday, June 20, 2025	\$22,255,500	70
Thursday, June 19, 2025	\$2,874,500	8
Total	\$50,870,500	149

Closed Prior Year ▼	Volume	Count
Monday, June 24, 2024	\$15,211,802	34
Sunday, June 23, 2024	\$132,000	1
Saturday, June 22, 2024	\$2,036,000	5
Friday, June 21, 2024	\$29,792,971	72
Thursday, June 20, 2024	\$25,636,828	45
Wednesday, June 19, 2024	\$1,506,000	7
Tuesday, June 18, 2024	\$18,818,950	38
Total	\$93,134,551	202

٦	OTALS
MLS Status	4 Week Total
Active	1968
Canceled	614
Pending	791
Sold	743
Temporarily Off-Market	111

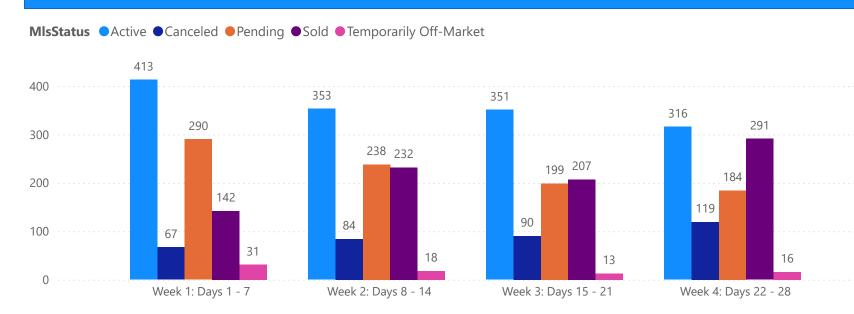
DAIL	Y MARKET C	HANGE
Category	Sum of Total	*Back o
Back on the Market	13	these so
New Listings	53	Off Mar Expired
Price Decrease	105	Lxpireu
Price Increase	8	

*Back on Market can be from these sources - Pending, Temp Off Market, Cancelled and Expired Listing)

SUNCOAST TAMPA

— ASSOCIATION OF —

4 WEEK REAL ESTATE MARKET REPORT PINELLAS COUNTY - SINGLE FAMILY HOME 6/25/2025



All data is current as of today, though some MLS statuses may have changed from prior days.

		COM	
/			

Closed Prior Year ▼	Volume	Count
Wednesday, June 25, 2025	\$7,216,400	14
Tuesday, June 24, 2025	\$11,729,900	18
Monday, June 23, 2025	\$19,487,146	32
Saturday, June 21, 2025	\$665,000	1
Friday, June 20, 2025	\$46,233,640	72
Thursday, June 19, 2025	\$2,052,500	5
Total	\$87,384,586	142

Closed Prior Year	Volume	Count
Monday, June 24, 2024	\$33,905,860	49
Sunday, June 23, 2024	\$283,100	1
Saturday, June 22, 2024	\$1,158,658	3
Friday, June 21, 2024	\$39,440,899	61
Thursday, June 20, 2024	\$27,866,420	41
Wednesday, June 19, 2024	\$5,370,050	6
Tuesday, June 18, 2024	\$29,849,350	40
Total	\$137,874,337	201

1	OTALS	
MLS Status	4 Week Total	
Active	1433	
Canceled	360	
Pending	911	
Sold	872	
Temporarily Off-Market	78	

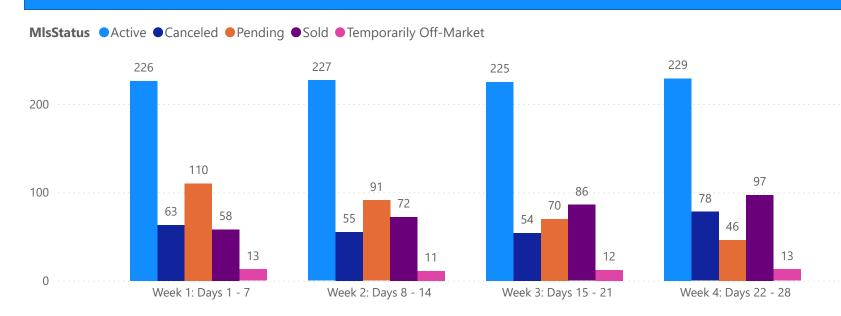
DAILY	MARKET CH	ANGE
Category	Sum of Pinellas	*Ba
Back on the Market	10	froi
New Listings	49	Per Car
Price Decrease	90	List
Price Increase	2	List

*Back on Market can be from these sources -Pending, Temp Off Market, Cancelled and Expired Listing)

SUNCOAST TAMPA

— ASSOCIATION OF —

4 WEEK REAL ESTATE MARKET REPORT PINELLAS COUNTY - CONDO 6/25/2025



All data is current as of today, though some MLS statuses may have changed from prior days.

V	
	PARISON

Closed Prior Year ▼	Volume	Count
Wednesday, June 25, 2025	\$1,539,750	5
Tuesday, June 24, 2025	\$2,829,500	8
Monday, June 23, 2025	\$5,116,350	12
Saturday, June 21, 2025	\$131,000	1
Friday, June 20, 2025	\$7,554,200	26
Thursday, June 19, 2025	\$1,312,000	6
Total	\$18,482,800	58

Closed Prior Year ▼	Volume	Count
Monday, June 24, 2024	\$4,271,802	13
Saturday, June 22, 2024	\$1,155,000	3
Friday, June 21, 2024	\$11,088,399	37
Thursday, June 20, 2024	\$6,526,265	19
Wednesday, June 19, 2024	\$970,000	4
Tuesday, June 18, 2024	\$7,002,950	17
Total	\$31,014,416	93

I	OTALS	
MLS Status	4 Week Total	
Active	907	
Canceled	250	
Pending	317	
Sold	313	
Temporarily Off-Market	49	

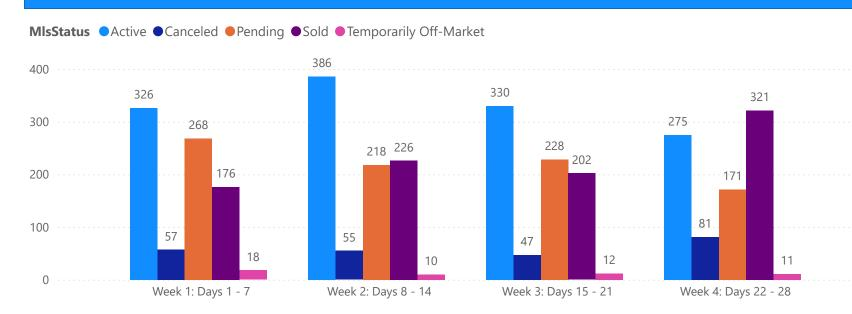
DAILY	MARKET CH	ANGE
Category	Sum of Pinellas	*Ba
Back on the Market	6	froi
New Listings	25	Per Car
Price Decrease	46	List
Price Increase	4	List

*Back on Market can be from these sources -Pending, Temp Off Market, Cancelled and Expired Listing)

SUNCOAST TAMPA

— ASSOCIATION OF —

4 WEEK REAL ESTATE MARKET REPORT PASCO COUNTY - SINGLE FAMILY HOME 6/25/2025



All data is current as of today, though some MLS statuses may have changed from prior days.

7 DAY SOL	BABICAL

Closed Prior Year ▼	Volume	Count
Wednesday, June 25, 2025	\$11,407,360	21
Tuesday, June 24, 2025	\$11,939,175	31
Monday, June 23, 2025	\$21,067,330	48
Saturday, June 21, 2025	\$425,000	2
Friday, June 20, 2025	\$28,979,776	68
Thursday, June 19, 2025	\$2,602,430	6
Total	\$76,421,071	176

Closed Prior Year ▼	Volume	Count
Monday, June 24, 2024	\$20,728,680	43
Sunday, June 23, 2024	\$580,000	2
Saturday, June 22, 2024	\$1,298,500	3
Friday, June 21, 2024	\$34,211,613	73
Thursday, June 20, 2024	\$17,689,059	39
Wednesday, June 19, 2024	\$4,421,830	13
Tuesday, June 18, 2024	\$18,900,093	42
Total	\$97,829,775	215

TOTALS		
MLS Status	4 Week Total	
Active	1317	
Canceled	240	
Pending	885	
Sold	925	
Temporarily Off-Market	51	

DAILY	MARKET C	HANGE
Category	Sum of Pasco	*Ba
Back on the Market	12	fror
New Listings	41	Pen Car
Price Decrease	113	List
Price Increase	5	List

*Back on Market can be from these sources -Pending, Temp Off Market, Cancelled and Expired Listing)

SUNCOAST TAMPA

— ASSOCIATION OF —

4 WEEK REAL ESTATE MARKET REPORT PASCO COUNTY - CONDO 6/25/2025



All data is current as of today, though some MLS statuses may have changed from prior days.

7 DAY SOLD COMPARISON

Closed Prior Year ▼	Volume	Count
Wednesday, June 25, 2025	\$660,000	2
Tuesday, June 24, 2025	\$419,500	2
Monday, June 23, 2025	\$289,500	2
Friday, June 20, 2025	\$1,147,000	8
Total	\$2,516,000	14

Closed Prior Year ▼	Volume	Count
Monday, June 24, 2024	\$512,500	3
Tuesday, June 18, 2024	\$370,000	2
Total	\$882,500	5

1	OTALS
MLS Status	4 Week Total
Active	114
Canceled	36
Pending	42
Sold	43
Temporarily Off-Market	5

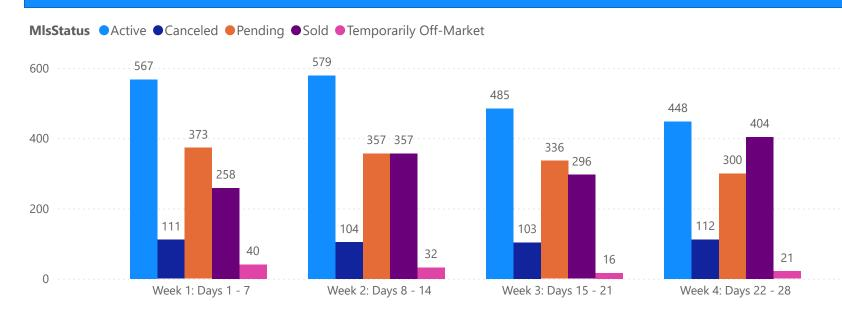
DAILY	MARKET C	HANGE
Category	Sum of Pasco	*Ba
Back on the Market	1	froi
New Listings	4	Per Car
Price Decrease	5	List
Price Increase	1	List

*Back on Market can be from these sources -Pending, Temp Off Market, Cancelled and Expired Listing)

SUNCOAST TAMPA

— ASSOCIATION OF —

4 WEEK REAL ESTATE MARKET REPORT HILLSBOROUGH COUNTY - SINGLE FAMILY HOME 6/25/2025



All data is current as of today, though some MLS statuses may have changed from prior days.

	ARISON

Closed Prior Year ▼	Volume	Count
Wednesday, June 25, 2025	\$14,820,487	25
Tuesday, June 24, 2025	\$23,104,917	42
Monday, June 23, 2025	\$50,457,892	70
Saturday, June 21, 2025	\$714,700	2
Friday, June 20, 2025	\$63,910,947	113
Thursday, June 19, 2025	\$3,019,890	6
Total	\$156,028,833	258

Closed Prior Year	Volume	Count
Monday, June 24, 2024	\$30,399,721	58
Saturday, June 22, 2024	\$1,474,990	3
Friday, June 21, 2024	\$70,960,778	109
Thursday, June 20, 2024	\$45,214,070	63
Wednesday, June 19, 2024	\$4,393,420	7
Tuesday, June 18, 2024	\$33,258,884	59
Total	\$185,701,863	299

	OTALS
MLS Status	4 Week Total
Active	2079
Canceled	430
Pending	1366
Sold	1315
Temporarily Off-Market	109

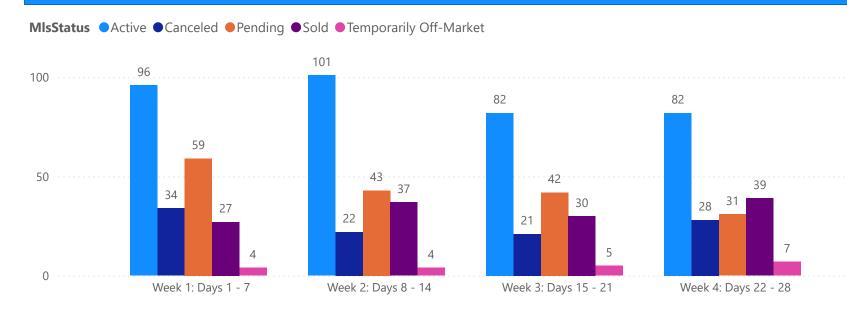
DAILY MARKET CHANGE			
Category	Sum of Hillsborough	*Back on Market can be	
Back on the Market	9	from these sources -	
New Listings	66	Pending, Temp Off Market, Cancelled and	
Price Decrease	158	Expired Listing)	
Price Increase	4	1 3/	

SUNCOAST TAMPA
— ASSOCIATION OF —

REALTORS®

4 WEEK REAL ESTATE MARKET REPORT HILLSBOROUGH COUNTY - CONDO

6/25/2025



All data is current as of today, though some MLS statuses may have changed from prior days.

7 DAY SOLD COMPARISON

Closed Prior Year	Volume	Count
Wednesday, June 25, 2025	\$449,000	2
Tuesday, June 24, 2025	\$1,429,900	5
Monday, June 23, 2025	\$1,526,000	6
Friday, June 20, 2025	\$3,744,400	14
Total	\$7,149,300	27

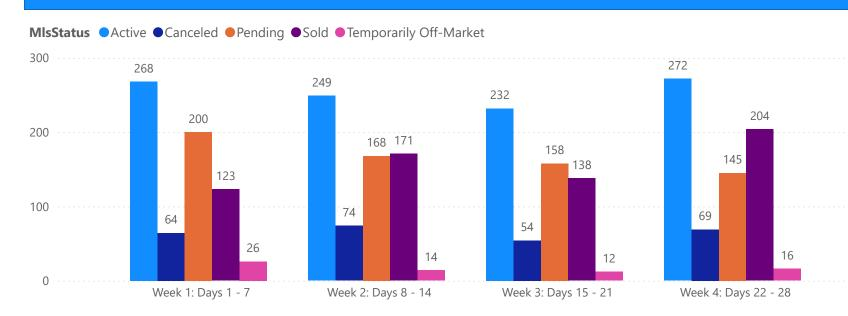
Closed Prior Year ▼	Volume	Count
Monday, June 24, 2024	\$1,810,500	7
Sunday, June 23, 2024	\$132,000	1
Friday, June 21, 2024	\$8,390,672	14
Thursday, June 20, 2024	\$14,867,063	15
Wednesday, June 19, 2024	\$330,000	2
Tuesday, June 18, 2024	\$1,205,000	5
Total	\$26,735,235	44

1	OTALS	
MLS Status	4 Week Total	
Active	361	
Canceled	105	
Pending	175	
Sold	133	
Temporarily Off-Market	20	

DAILY MARKET CHANGE				
Category	Sum of Hillsborough	*Back on Market can be		
Back on the Market	0	from these sources -		
New Listings	11	Pending, Temp Off Market, Cancelled and		
Price Decrease	16	Expired Listing)		
Price Increase	1	1 3,		

SUNCOAST TAMPA — ASSOCIATION OF — **REALTORS®**

4 WEEK REAL ESTATE MARKET REPORT SARASOTA COUNTY - SINGLE FAMILY HOME 6/25/2025



All data is current as of today, though some MLS statuses may have changed from prior days.

		V/	
	LD CON		

Closed Prior Year ▼	Volume	Count
Wednesday, June 25, 2025	\$7,318,000	11
Tuesday, June 24, 2025	\$15,530,264	24
Monday, June 23, 2025	\$18,120,390	30
Saturday, June 21, 2025	\$240,000	1
Friday, June 20, 2025	\$37,152,354	50
Thursday, June 19, 2025	\$3,436,900	7
Total	\$81,797,908	123

Closed Prior Year	Volume	Count
Monday, June 24, 2024	\$19,974,093	33
Saturday, June 22, 2024	\$1,105,000	2
Friday, June 21, 2024	\$20,775,265	41
Thursday, June 20, 2024	\$15,061,924	25
Wednesday, June 19, 2024	\$574,990	1
Tuesday, June 18, 2024	\$28,588,353	51
Total	\$86,079,625	153

Т	OTALS
MLS Status	4 Week Total
Active	1021
Canceled	261
Pending	671
Sold	636
Temporarily Off-Market	68

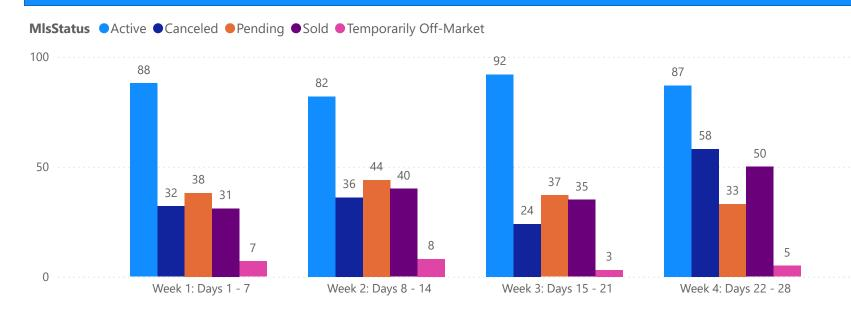
DAILY	MARKET CHA	NGE
Category	Sum of Sarasota	*Ba
Back on the Market	8	fror
New Listings	26	Pen Car
Price Decrease	54	List
Price Increase	6	List

*Back on Market can be from these sources -Pending, Temp Off Market, Cancelled and Expired Listing)

SUNCOAST TAMPA

— ASSOCIATION OF —

4 WEEK REAL ESTATE MARKET REPORT SARASOTA COUNTY - CONDO 6/25/2025



All data is current as of today, though some MLS statuses may have changed from prior days.

7 DAY SOLD COMPARISON

Closed Prior Year ▼	Volume	Count
Wednesday, June 25, 2025	\$3,273,500	6
Tuesday, June 24, 2025	\$1,494,000	5
Monday, June 23, 2025	\$5,088,000	9
Friday, June 20, 2025	\$5,070,000	11
Total	\$14,925,500	31

Closed Prior Year	Volume	Count
Monday, June 24, 2024	\$6,979,000	7
Saturday, June 22, 2024	\$599,000	1
Friday, June 21, 2024	\$3,862,000	8
Thursday, June 20, 2024	\$2,297,000	4
Tuesday, June 18, 2024	\$6,332,000	9
Total	\$20,069,000	29

I	OTALS	
MLS Status	4 Week Total	
Active	349	
Canceled	150	
Pending	152	
Sold	156	
Temporarily Off-Market	23	

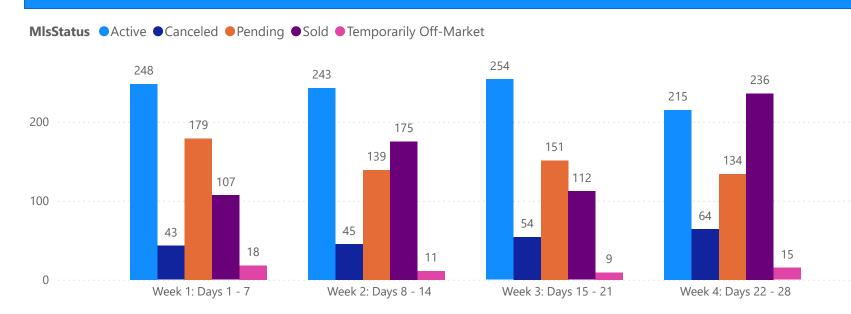
DAILY	MARKET CHA	NGE
Category	Sum of Sarasota	*Ba
Back on the Market	5	fror
New Listings	10	Pen Car
Price Decrease	22	List
Price Increase	0	List

*Back on Market can be from these sources -Pending, Temp Off Market, Cancelled and Expired Listing)

SUNCOAST TAMPA

— ASSOCIATION OF —

4 WEEK REAL ESTATE MARKET REPORT MANATEE COUNTY - SINGLE FAMILY HOME 6/25/2025



All data is current as of today, though some MLS statuses may have changed from prior days.

7 DAY SOLD COMPA	

Closed Prior Year ▼	Volume	Count
Wednesday, June 25, 2025	\$3,795,000	6
Tuesday, June 24, 2025	\$14,812,820	22
Monday, June 23, 2025	\$11,483,081	20
Saturday, June 21, 2025	\$429,900	1
Friday, June 20, 2025	\$23,797,655	52
Thursday, June 19, 2025	\$2,552,030	6
Total	\$56,870,486	107

Closed Prior Year ▼	Volume	Count
Monday, June 24, 2024	\$25,614,339	37
Sunday, June 23, 2024	\$459,999	1
Saturday, June 22, 2024	\$393,540	1
Friday, June 21, 2024	\$39,795,134	53
Thursday, June 20, 2024	\$29,542,276	35
Wednesday, June 19, 2024	\$1,611,980	3
Tuesday, June 18, 2024	\$26,410,309	33
Total	\$123,827,577	163

I	OTALS	
MLS Status	4 Week Total	
Active	960	
Canceled	206	
Pending	603	
Sold	630	
Temporarily Off-Market	53	

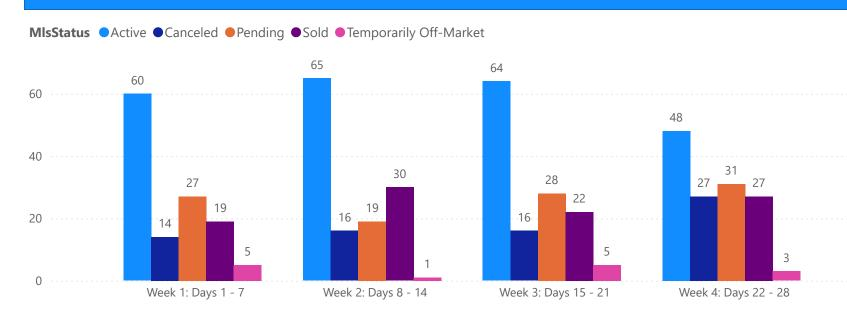
DAILY	MARKET CHA	NGE
Category	Sum of Manatee	*Ba
Back on the Market	5	fror
New Listings	33	Pen Car
Price Decrease	72	List
Price Increase	18	2.50

*Back on Market can be from these sources -Pending, Temp Off Market, Cancelled and Expired Listing)

SUNCOAST TAMPA

— ASSOCIATION OF —

4 WEEEK REAL ESTATE MARKET REPORT MANATEE COUNTY - CONDO 6/25/2025



1	OTALS	
MLS Status	4 Week Total	
Active	237	
Canceled	73	
Pending	105	
Sold	98	
Temporarily Off-Market	14	

DAILY	MARKET CHA	NGE
Category	Sum of Manatee	*Ba
Back on the Market	1	fror
New Listings	3	Pen Car
Price Decrease	16	List
Price Increase	2	List

*Back on Market can be from these sources -Pending, Temp Off Market, Cancelled and Expired Listing)

7 DAY SOLD COMPARISON

Closed Prior Year	Volume	Count
Wednesday, June 25, 2025	\$999,500	4
Tuesday, June 24, 2025	\$245,000	1
Monday, June 23, 2025	\$250,000	1
Friday, June 20, 2025	\$4,739,900	11
Thursday, June 19, 2025	\$1,562,500	2
Total	\$7,796,900	19

Closed Prior Year ▼	Volume	Count
Monday, June 24, 2024	\$1,638,000	4
Saturday, June 22, 2024	\$282,000	1
Friday, June 21, 2024	\$6,451,900	13
Thursday, June 20, 2024	\$1,946,500	7
Wednesday, June 19, 2024	\$206,000	1
Tuesday, June 18, 2024	\$3,909,000	5
Total	\$14,433,400	31

SUNCOAST TAMPA
— ASSOCIATION OF —

REALTORS®